

ADDENDUM NUMBER 1

WALTER ELISHA PARK PHASE II IMPROVEMENTS

FOR

TOWN OF FORT MILL

GMC PROJECT NO. LCLT240003

1. Introduction

1.1 The content included in this addendum is hereby added to the referenced Project Manual and Plans and shall be duly considered when preparing bids.

2. Revisions to Project Manual

2.1 Add Alternate 1 Security Camera System has been removed from the bid proposal items listed in C-410 Bid Form for Construction Contract and C-520 Agreement between Owner and Contractor for Construction Contract

3. Revisions to Project Drawings

3.1 L2.03 Site Plan

The removable and permanent bollards by Maglin have been replaced with different bollards by TrafficGuard. Additionally, a 4-unit bollard storage rack by TrafficGuard has been added adjacent to the accessible parking area. Refer to clouded areas.

3.2 L5.01 Site Details

This sheet has been added to the drawing set. It was not included in the bid set.

3.3 L5.02 Site Details

The removable and permanent bollards by Maglin (details L5.02-1 and L5.02-2) have been replaced with different bollards by TrafficGuard. Detail L5.02-7 Bench Swing has been modified to specify square columns matching the existing bench swings on-site. Refer to clouded areas.

4. Contractor Questions

4.1 Will this project/contract need to be approved by city council? If so, what is the timeline for council approval?

Yes, this will need to go to council for approval. A bidder will likely be chosen in time to go before Council for approval on April 28th, 2025.

4.2 When is the Strawberry Festival?

Strawberry Festival occurs May 2-3. The contractor will need to coordinate with the Town to avoid disturbance to that event and minimize disturbance to other major park events.



4.3 Is there a materials testing requirement for this project? Provide clarification as to whether that will be a separate contract or how contractor should go about getting pre-approval from the city and including in base bid.

Materials testing is to be performed by a third party testing agency under a separate contract secured by the Town of Fort Mill and paid for by the Town.

4.4 Is there a limit to the amount of trail that can be torn up at a time?

Yes, refer to landscape detail L4.01-11 Concrete Pour Sequence for typical demo/construction process.

4.5 Is there more information about the security camera system listed as an add alt item?

The security camera add alternate has been removed from the bid documents. This item should not be included in the bid price.

4.6 Where will power come on site? If pulling from existing light poles, do they have a hand hole or other means of accessing?

New electrical service is being provided. See sheet E200.3 where panel and service rack is located.

4.7 Will there be a need for ground-penetrating radar or other additional survey services? Any known underground conduit or utilities in the work area?

The intent of the project is to construct the new trail and improvements near existing grade and we do not expect the need for GPR. All known utilities are shown on the existing conditions plan. The contractor must call all required locates prior to disturbance

4.8 Is the city sharing an expected budget with bidders.

The design estimate will not be provided to maintain a competitive advantage.

4.9 Do we know the depth of the existing asphalt?

The depth of the existing asphalt is unknown, but we do not expect it to be thicker than 3". The contract will cover complete removal of all existing asphalt within the limits of construction

4.10 What is the last day to ask questions?

We have stopped accepting questions as of 5:00 PM on Thursday, 3/27, per Article 7 of section C-200 Instructions to Bidders.

4.11 Is there a percentage bid bond?

Refer to the project manual with special attention to section C-200 Instructions to Bidders

4.12 Are there any liquidated damages?

Refer to the project manual with special attention to section C-520 Agreement between Owner and Contractor for Construction Contract

4.13 Will the Town provide a list of planholders or pre-bid meeting attendees before bid opening?

Addendum No. 1: Page 2 of 4



- Included is a list of pre-bid meeting attendees. Planholders list will not be provided before bid opening.
- 4.14 Will an irrigation system need to be installed for any of the proposed planting areas on this project?
 - Irrigation is not included in the contract. Please refer to planting specifications for more detail on warranty.
- 4.15 Please provide details on the signs that are to be replaced.
 - Existing trail signage is to be removed, securely stored, and reinstalled as required for construction.

 Proposed ADA parking signage is to be installed per detail L5.02-8.
- 4.16 Please indicate whether the "existing signage" identified at the top of Plan 01 on sheet L1.02 is to be replaced, as the 2 signs called out are not listed on sheet L2.02 to be replaced.
 - The existing roadway signage along N. White Street is to remain undisturbed.
- 4.17 The Site Plan schedule on sheet L2.01 indicates that the detail for the trench drain (ST-101) is depicted on sheet L5.01, which is missing from the bid set. Please provide.
 - Sheet L5.01 has been added to the updated drawing set included in this addendum.
- 4.18 Can the electrical conduit be run underneath the sidewalk to avoid potential root damage to nearby trees?
 - All proposed conduit is to be installed per plans.
- 4.19 There is not enough info on the add alternate wired camera security system to generate pricing. Please provide plans & specs or consider removing it from the scope of work.
 - The security camera add alternate has been removed from the bid documents. This item should not be included in the bid price. A change order for this item may be added later when/if a camera system is determined to be part of the construction.
- 4.20 Please identify the location of the third construction entrance, in addition to the one on sheets L3.02-1&2 as well as L3.02-1
 - There are only 2 stabilized construction entrances, one mid-block along Sidney Johnson Street and one in the parking lot of Calhoun Street Park. Details L4.01-1, 2, and 3 all apply to these entrances.
- 4.21 Please indicate whether there is a concrete header curb surrounding the planters that are containing the Asiatic Jasmine on sheets L2.02-2, L2.02-1, & L2.03. If so, please provide details.
 - There is no proposed curb around the jasmine planting areas. Double-line linework shown in these planting areas indicates the edge of pavement and edge of bedline.
- 4.22 Detail 7 on sheet L5.02 states that the low brick columns on the bench swing structure should be round rather than square as pictured. The existing columns appear to be roughly 16" square. To build round columns 16" in diameter will require cutting the bricks into such small pieces that the brick-to-mortar pattern would not be aesthetically pleasing, & it would significantly increase labor costs & material waste. It will also make for an awkward appearance where the brick cap ties into the (square) wooden



posts. Please confirm this design.

<u>Detail L5.02-7 has been modified in this addendum. Proposed bench swing columns shall match existing square columns.</u>

4.23 Can all the landscaping be done under a single mobilization, or must the landscaper complete his scope in conjunction with the phasing of the rest of the work?

Seed and straw must be completed in conjunction with trail construction per detail L4.01-11. Asiatic jasmine and trees may be installed under a single mobilization after hardscape improvements and utilities are installed.

4.24 Would you consider postponing bid opening date 7 days?

Bid opening date and time will remain the same. Refer to bid documents for bid submittal requirements and deadline.

5. Acknowledgement of Receipt

- 5.1 Receipt of this addendum shall be acknowledged as follows:
 - 1. On page 4 of EJCDC C-410 of the Project Manual, note the addendum number and date of each addendum received and include this in the bid submittal.

6. Conclusion

5.1 This is the end of Addendum No. 1, dated Friday, March 28, 2025.

Attachments:

- 1. Pre-Bid Meeting Agenda and Attendance Sheet
- 2. C-410 Bid Form for Construction Contract, modified
- 3. Updated Project drawings with Addendum 1 notated with clouds on plan changes



PRE-BID CONFERENCE AGENDA

WALTER ELISHA PARK PHASE II IMPROVEMENTS

FOR

TOWN OF FORT MILL

GMC PROJECT No. LCLT240003

WEDNESDAY, MARCH 19[™] 2025 @ 10:00 AM

I. ATTENDANCE

- A. Sign-In
- B. Introduction of Facilitators
 - Town of Fort Mill Owner
 - 2. GMC Engineer

II. BID REQUIREMENTS

- A. Bid opening Thursday, April 3, 2025 @ 2:00PM @ Town of Fort Mill Offices, 205 N White St, Fort Mill. SC 29715
- B. 5% bid bond
- C. List of major Sub-contractors
- D. \$500 / Day Liquidated Damages

III. SCOPE

A. Summary of Work – The project consists of the installation of a pedestrian concrete trail, heavy duty vehicular concrete, curb and gutter, concrete ramps, trench drainage, parking signage, asphalt striping, bollards, bike racks, site furniture, custom swing construction and installation, water fountains, planting, and lighting.

IV. SCHEDULE

- A. 150 Calendar Days to Substantial Completion
- B. 180 Calendar Days to Final Completion

V. SITE VISIT

A. Bidders are encouraged to visit the site but are asked not to disrupt any events or other ongoing operations.

VI. QUESTIONS & COMMENTS

- A. Questions in writing due by 5:00 PM on Thursday, March 27, 2025
- B. Bids due by 2:00 PM on Thursday, April 3, 2025



PRE-BID CONFERENCE ATTENDANCE ROSTER

WALTER ELISHA PARK PHASE II IMPROVEMENTS
FOR
TOWN OF FORT MILL
GMC PROJECT No. LCLT240003

WEDNESDAY, MARCH 19TH 2025 @ 10:00 AM

	NAME/COMPANY	EMAIL	PHONE		
1.	Austin, Mork, Tim, Br. Leitner Construction Kenny	ad garland	concrett Dgr	rail.com	803-493-42
2.	Leitner Construction Kenny	Smith Ksmithe	leitner construction	onco.com	803 324 5665
3.	SANDERS HOWELL UES	SHoward	bamues, Co	w 561	17581477
4.	Ken Martin, SMI Paring kman	tinosmienturpris	es. Com (704)	622-265	321
5.	John Hoskins john	2+grlandscap	e. cm 80	3 517	3489
6.	Ken Martin, SMI Paring kman To: R Constructor John Hosking John John John John John Justin	i.ulrickosmiente	prises, com 80	3-289-9	820
7.	Matt Schickel Matt.	Schiddle MME	raildings. Com	904-62	
8.	MIXELACOLA AOS	MIncoladao	SSC, org	2A0-	447-1634
9.	ALREAL LOUTITION ADS	> alleno	LOSSE, Org	803	-798-6831
10.		1	<i>J</i>		
11.	<u></u>				
12.					
13.					
14.					
15.					
16.	w	• , , , , , , , , , , , , , , , , , , ,			
17.					
18.					

BID PROPOSAL

PROJECT: Walter Elisha Park Phase II Improvements

For: Town of Fort Mill

GMC PROJECT NO. LCLT240003

BIDDER:

Item No.	Description	Unit	Estimated Quantity	Bid Unit Price	Bid Amount
		Base Bid			
1	Mobilization	LS	1	\$	\$
2	Site Demolition, Grading, and Erosion Control	LS	1	\$	_ \$
3	Tree Protection Fencing	LS	1	\$	_ \$
4	Pedestrian Concrete Pavement, 4 inch	SY	2,947	\$	_ \$
5	Vehicular Concrete Pavement, 6 inch	SY	152	\$	<u> </u>
6	Concrete Ramps	LS	1	\$	\$ \$
7	Curb and Gutter	LF	20	\$	\$
8	Trench Drain	LF	16	\$	\$
9	Trees	EA	19	\$	<u> </u>
10	Mulch	CY	105	\$	\$
11	Grass (Seed and Straw)	SF	69,900	\$	<u> </u>
12	Groundcover Planting	EA	400	\$	\$\$
13	Light Poles and Fixtures	EA	38	\$	<u> </u>
14	Electrical Lines	LS	1	\$	<u> </u>
15	3/4" Conduit	LF	5,486	\$	<u> </u>
16	2" Conduit	LF	5,486	\$	\$\$
17	Electrical Enclosure	LS	1	\$	<u> </u>
18	Water Fountain	EA	2	\$	<u> </u>
19	Benches	EA	6	\$	\$\$
20	Picnic Tables	EA	2	\$	\$\$
21	Bench Swings on Concrete Pad	EA	2	\$	\$\$
22	Bike Racks	EA	2	\$	_ \$
23	Permanent Bollards	EA	2	\$	\$
24	Removable Bollards	EA	3	\$	<u> </u>
25	Pavement Markings	LS	1	\$	\$
26	Trash Cans on Concrete Pad	EA	3	\$	\$
27	Signage	LS	1	\$	\$

Total Base Bid Amount	\$

WALTER ELISHA PARK

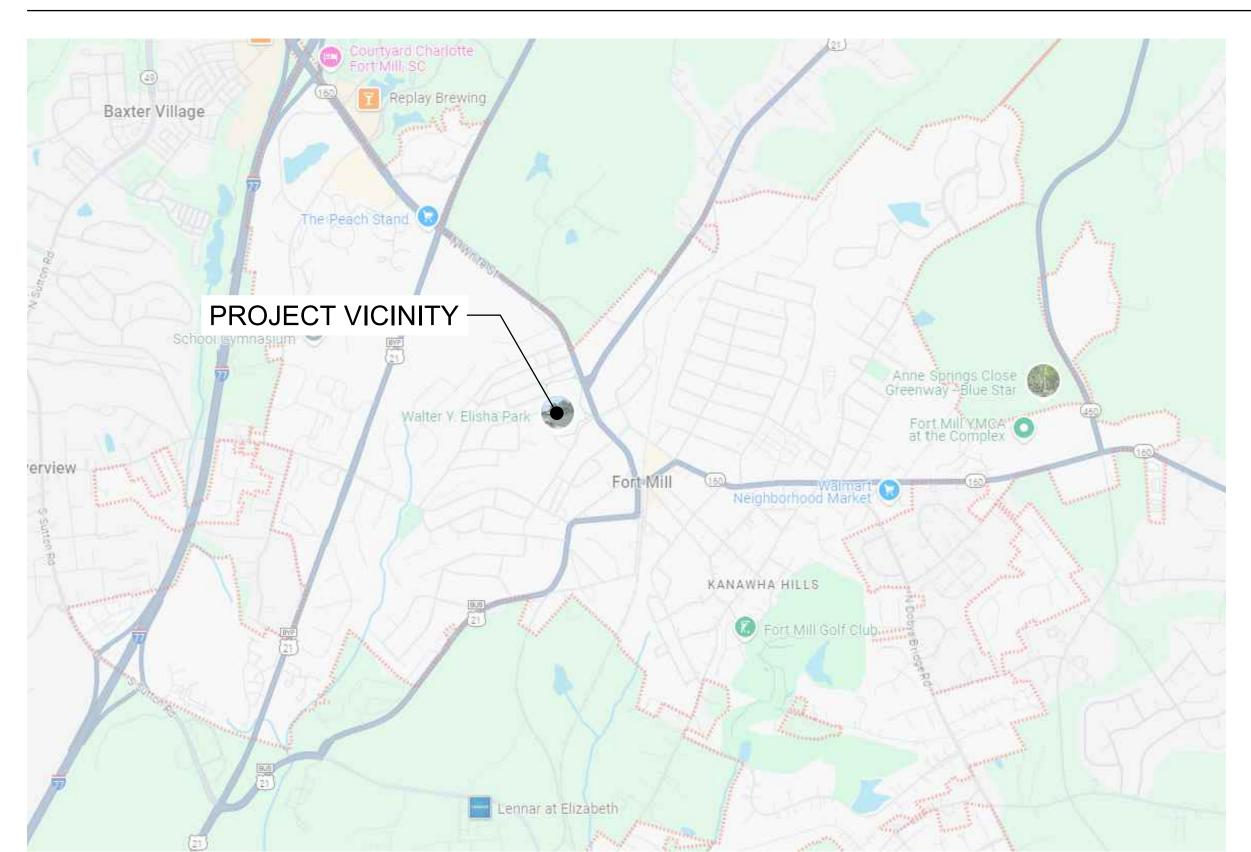
FORT MILL, SOUTH CAROLINA

BID SET

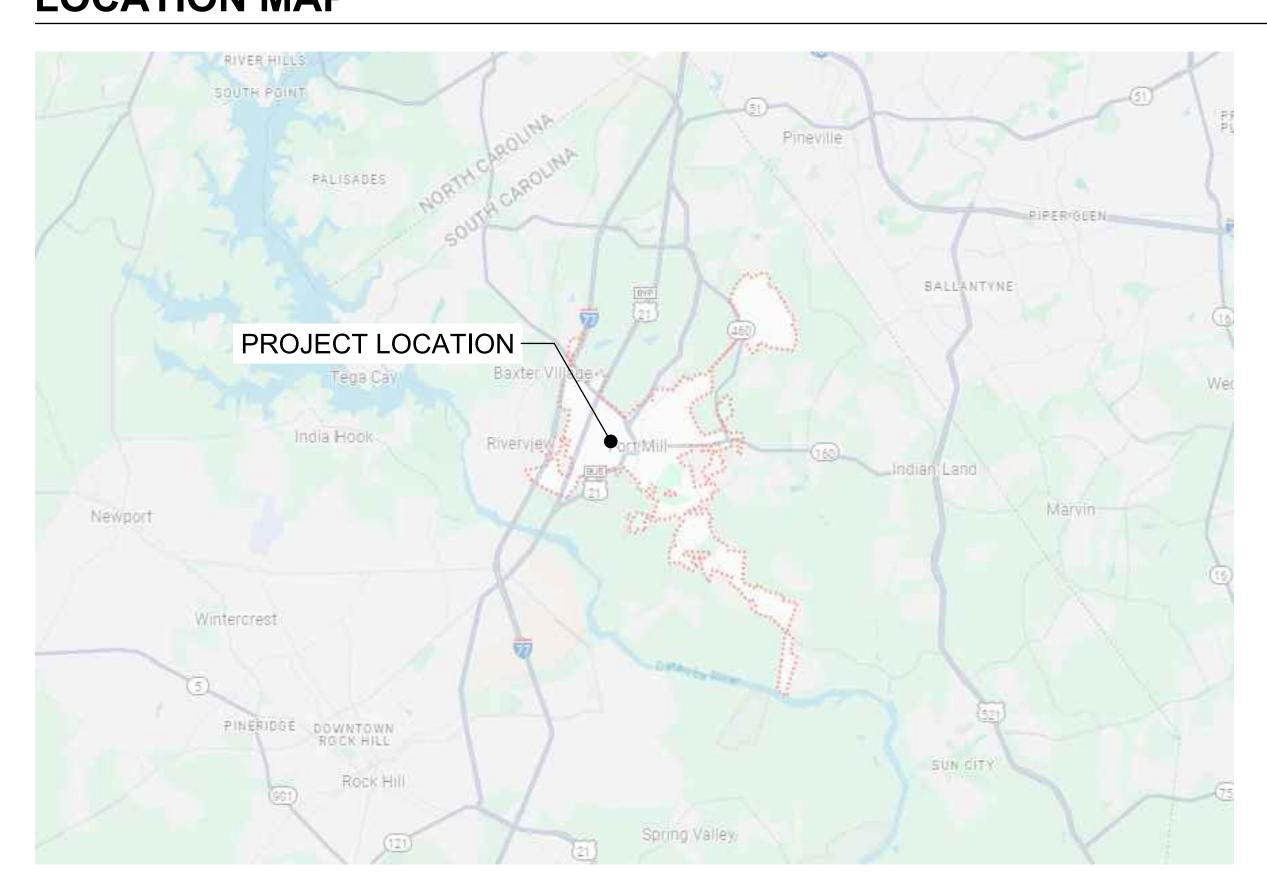
GOODWYN MILLS CAWOOD

LANDSCAPE ARCHITECTURE, ELECTRICAL

VICINITY MAP



LOCATION MAP



ELECTRIC

Duke Energy 526 South Church Street Charlotte, NC 28202 1-800-653-5307

Town of Fort Mill Utilities 131 E. Elliot Street Fort Mill, South Carolina 29715 (803) 396-9729

SEWER

Town of Fort Mill Utilities 131 E. Elliot Street Fort Mill, South Carolina 39715 (803) 396-9729


TELEPHONE


Comporium Communication 6277 Carolina Commons Drive Suite 500 Fort Mill, South Carolina 29707 (803) 802-9050

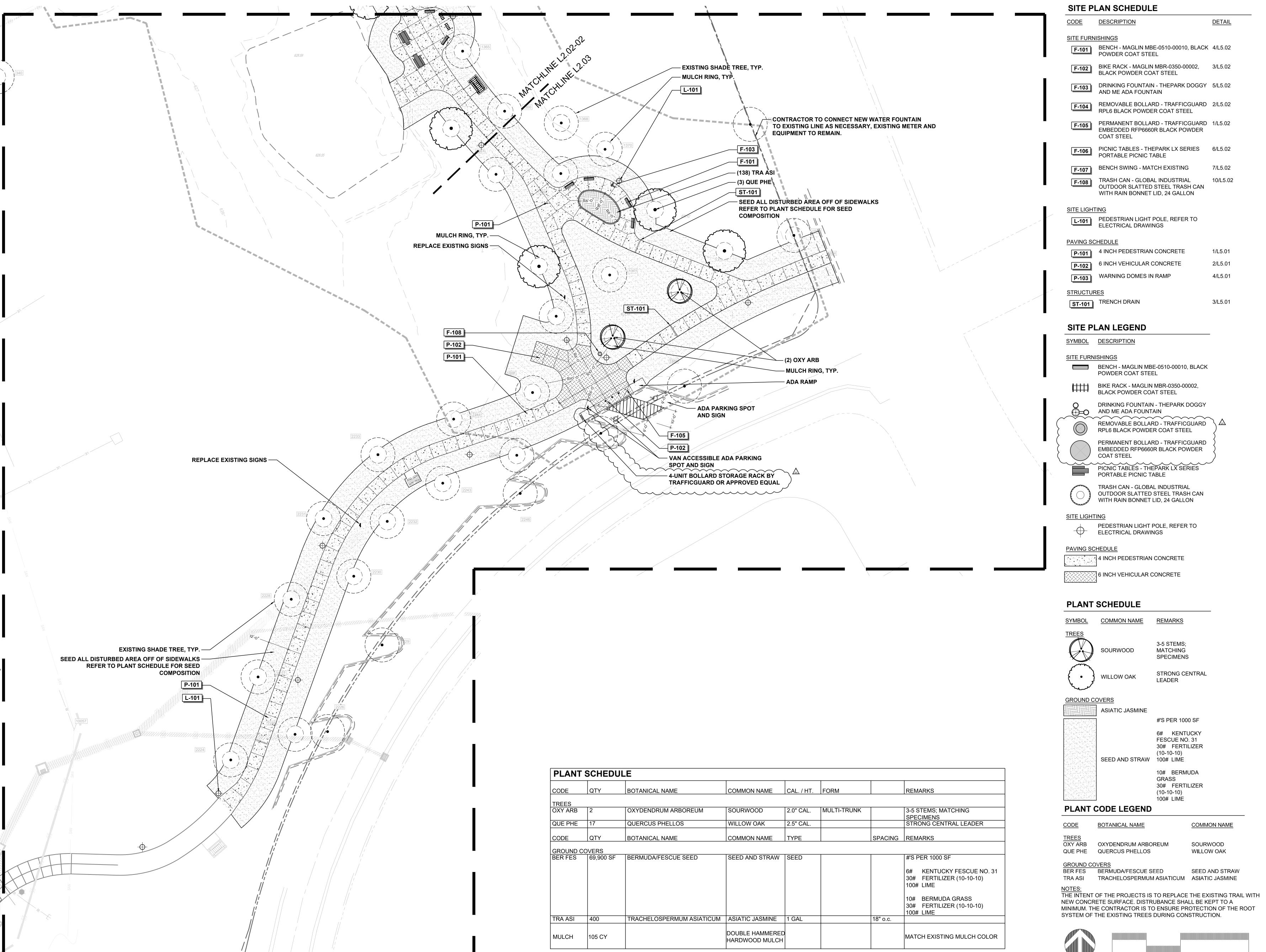
York County Natural Gas Authority 965 West Main Street Rock Hill, South Carolina 29730 (803) 323-5034



SHEET NO. SHEET TITLE		
To.00	TITLE SHEET	
Go.oo	GENERAL NOTES	
Lo.01	OVERALL KEY PLAN	
L1.01	EXISTING CONDITIONS & DEMOLITION PLAN	
L1.01	EXISTING CONDITIONS & DEMOLITION PLAN	
L1.02	EXISTING CONDITIONS & DEMOLITION PLAN EXISTING CONDITIONS & DEMOLITION PLAN	
L1.03	SITE PLAN	
	SITE PLAN	
L2.02	SITE PLAN	
L2.03		
L3.01	EROSION CONTROL & GRADING PLAN EROSION CONTROL & GRADING PLAN	
L3.02		
L3.03	EROSION CONTROL & GRADING PLAN	
L4.01	EROSION CONTROL DETAILS	
L5.01	SITE DETAILS	
L5.02	SITE DETAILS	
L6.01	LANDSCAPE DETAILS	
E001	GENERAL NOTE, LEGEND, FIXTURE SCHEDULE AND COMCHECK	
E002	PANEL SCHEDULES AND RISER DIAGRAM	
E003	ELECTRICAL SPECIFICATIONS AND DETAILS	
E100	OVERALL SITE PLAN	
E100.1	OVERALL CONDUIT PLAN	
E200.1	ELECTRICAL SITE PLAN - AREA A	
E200.2	ELECTRICAL SITE PLAN - AREA B	
E200.3	ELECTRICAL SITE PLAN - AREA C	
E200.4	ELECTRICAL SITE PLAN - AREA D	
E200.5	ELECTRICAL SITE PLAN - AREA E	
E300.1	SITE LIGHTING PLAN - AREA A	
E300.2	SITE LIGHTING PLAN - AREA B	
E300.3	SITE LIGHTING PLAN - AREA C	
E300.4	SITE LIGHTING PLAN - AREA D	
E300.5	SITE LIGHTING PLAN - AREA E	
E400.1	PHOTOMETRIC PLAN - AREA A	
E400.2	PHOTOMETRIC PLAN - AREA B	
E400.3	PHOTOMETRIC PLAN - AREA C	
E400.4	PHOTOMETRIC PLAN - AREA D	
E400.5	PHOTOMETRIC PLAN - AREA E	







DETAIL



SCALE: 1 IN = 20 FT

NORTH

TRAFFICGUARD PERMANENT BOLLARD

5 THEPARK WATER FOUNTAIN

3/4" = 1'-0"

MODEL: 513

GUARD

COLOR: BLACK

SPECIFICATION
THE PARK, DOGGY AND ME ADA FOUNTAIN

PEDESTAL: $10\frac{3}{4}$ " DIAMETER STEEL PIPE WITH $\frac{3}{16}$ "

RECEPTOR: 18 GAUGE STAINLESS STEEL WITH

RECEPTOR WITH VANDAL RESISTANT STEEL

ADJUSTABLE FLOW REGULATING VALVE

WASTE: $1\frac{1}{4}$ " SCHEDULE 40 PVC

FINISH: POLYESTER POWDER COAT

OPTIONS: -90 ATTACHED PET FOUNTAIN

BUBBLER: CHROME PLATED BRASS, LOCKED TO

VALVE: CHROME PLATED BRASS PUSH BUTTON ASSEMBLY RECESSED IN ¹/₂" STEEL PLATE WITH

MOUNTING: SURFACE. ¹/₂" THICK 15-1/4" O.D.BASE

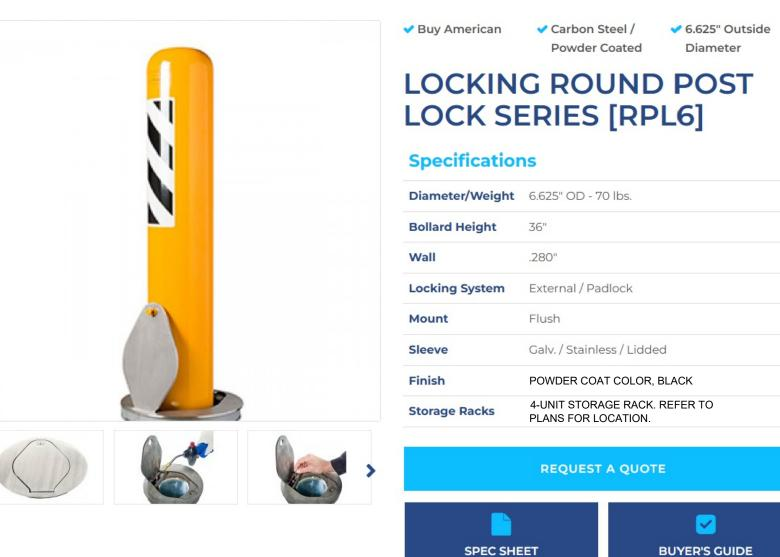
SUPPLY: ¹/₂" REINFORCED VINYL TUBING WITH ¹/₂" IPS

SUPPORT PLATE WITH FOUR (4) BOLT HOLES

HOOK-UP AND STAINLESS STEEL FITTINGS

CHROME PLATED BRASS DRAIN PLUG

TYPE: STANDARD PEDESTAL



Powder Coated Diameter LOCKING ROUND POST **LOCK SERIES [RPL6]** Galv. / Stainless / Lidded POWDER COAT COLOR, BLACK 4-UNIT STORAGE RACK. REFER TO PLANS FOR LOCATION. REQUEST A QUOTE

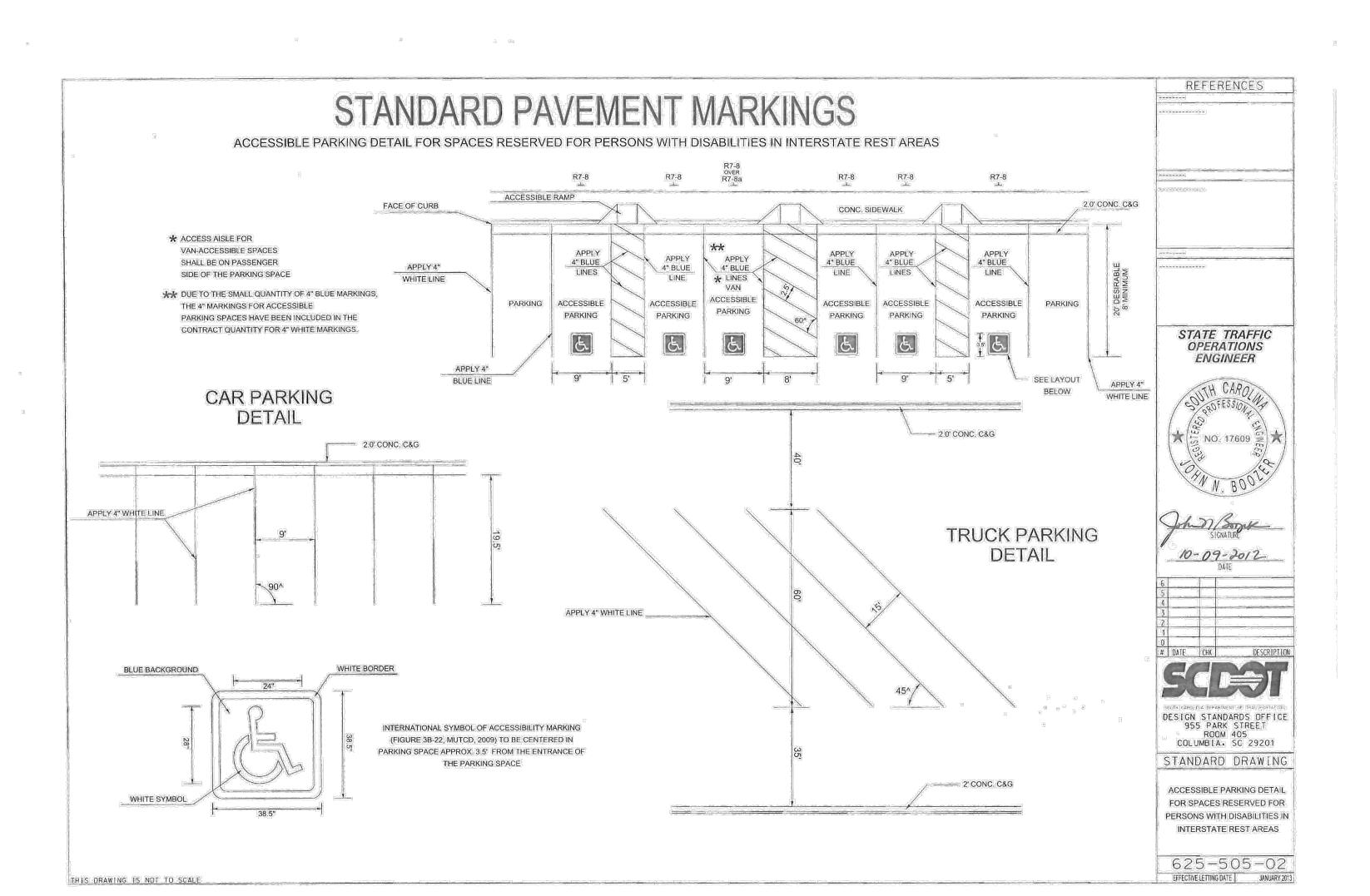
BUYER'S GUIDE

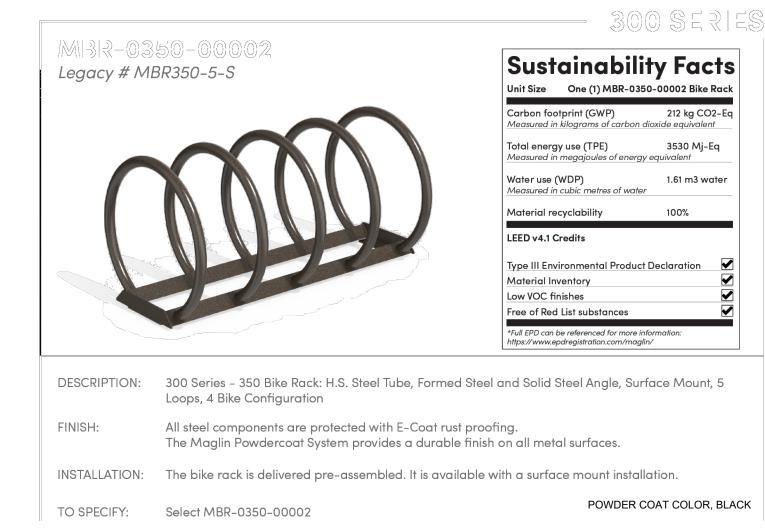
7 TRAFFICGUARD REMOVABLE BOLLARD

SPECIFICATION MODE: 543-9006 TABLE LENGTH: 8' ADA - SINGLE ACCESS TABLE KNEE CLEARANCE: 27" MIN. PATTERN TYPE: PUNCHED STEEL COATING OPTION: INDUSTRY STANDARD COATING COLOR OPTION: BLACK FRAME COLOR OPTION: BLACK

6 THEPARK LX SERIES PICNIC TABLE

1/2" = 1'-0"





MAGLIN BIKE RACK



CONTRACTOR TO REPLICATE EXISTING BENCH SWINGS FOR ALL NEW PROPOSED SWINGS. ACTUAL LOCATION OF BENCHES SHOULD AVOID TREES AND ROOTS.

CONTRACTOR TO MARK LOCATIONS IN

FIELD AND VERIFY WITH OWNER AND

LANDSCAPE ARCHITECT FOR ALL CONSTRUCTION MATERIAL SHALL BE APPROVED FOR OUTDOOR USE.

7 BENCH SWING

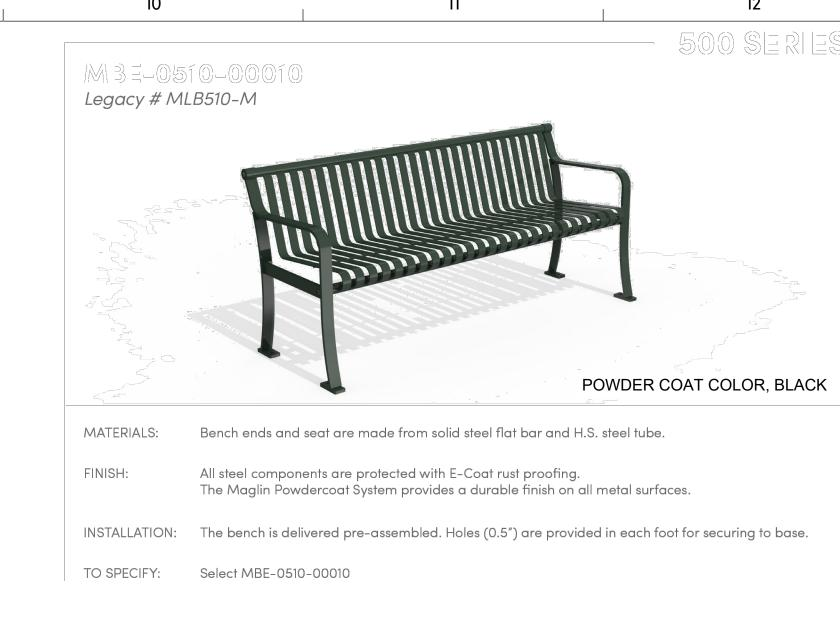


Height	41-3/4 in
Diameter	23 in
oduct Details	
Туре	Slatted Trash Can
Color	Black
Opening	11-1/4" Dia.
Lid	Yes
Capacity	24 gal
Lid Type	Rain Bonnet Lid
Material	Steel
Description	Heavy-Duty Slatted Metal Trash Can
Manufacturers Part Number	260803BK
Indoor/Outdoor	Outdoor
Collection	Steel Slat Collection
Shape	Round
Brand	Global Industrial

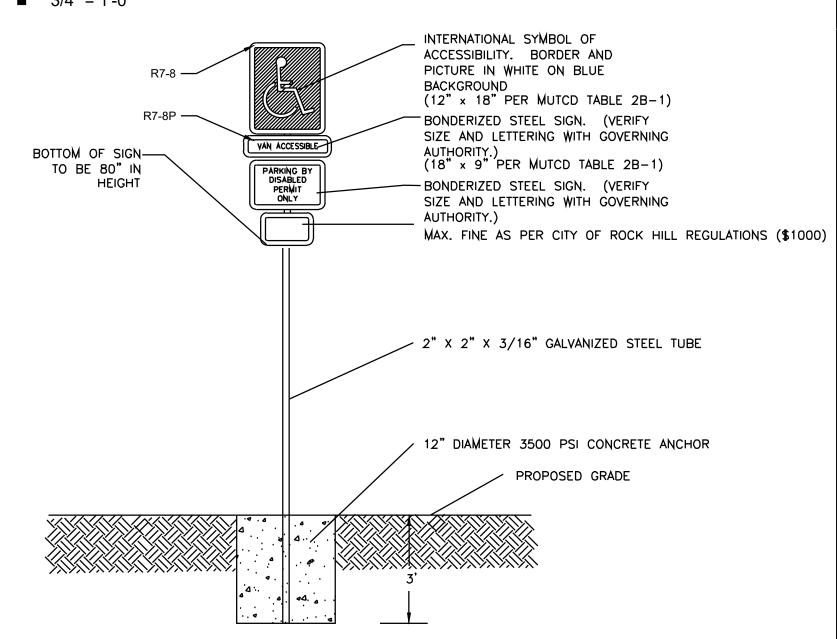
10 GLOBAL INDUSTRIAL TRASH CAN

1/2" = 1'-0"

Weights & Dimensions



 $4 \frac{\text{MAGLIN BENCH}}{3/4" = 1'-0"}$



8 ADA PARKING SIGN
3/8" = 1'-0"

